Introduction

This book includes high-interest activities that can be used to strengthen articulation skills as students talk about situations presented in pictures. The pictures can also be used to enhance awareness of differences between closely related sounds that often cause confusion during classroom reading and writing activities. The activities were developed primarily for children in the elementary school grades.

The worksheets are divided into three sections:

- 1. **Worksheets for L, R, and S** The worksheets in this section are used in conjunction with the corresponding 8.5" x 11" picture scenes on pages 76 to 135 of this manual. Each worksheet targets a specific sound. Present the activities in the following manner.
 - A. Ask the child to find each of the *key words* in the picture scene. The key words are listed on the page opposite the picture. Clues may be presented, if necessary, to help the student locate specific words.
 - B. Read the story starter to the student. Ask him/her to "retell" the story from the beginning and to describe what happened next. Encourage the student to include as many words as possible with the target sound when telling the story.
 - C. Record the student's story on the worksheet. Students with basic literacy skills may be able to write out their own stories.
- 2. **Worksheets for Sound Contrasts** The worksheets in this section are used in conjunction with the corresponding picture scenes on pages 136 to 175 of this manual. The worksheets target the following contrasts:

T and D K and G F and V

SH and CH

These worksheets can be used to improve speech sound production and/or to enhance the student's awareness of differences between related sounds. Some students, for example, may confuse **K** and **G** during classroom spelling activities.

By asking children to write stories about the pictures, they are given practice in the use of their target sounds during an activity in which they are encouraged to use language creatively.

3. **Worksheets for Any Sound-** The worksheets in this section are designed for use with any sound. Students with speech disorders can practice difficult words containing their target sounds. Students can also use the worksheets to practice writing words that begin with specific sounds.


The worksheets in this section can be used to create gameboards. First, write a word in each space on the worksheet. Then ask a student to read the first word. If a correct response is produced, the student moves his/her marker ahead one space. The student "wins" when he/she reaches the final space on the board.

All of the picture cards and worksheets in this book may be reproduced for instructional use with individual students. The worksheets can be used in a variety of ways to meet the diverse needs of students.

Word List for Worksheets with the L Sound

| Worksheet 1.1 clockfireplaceflameholeladleladybugleashletter | Worksheet 1.5 ant hillclockcloudflowerflygluepaper cliptable | Worksheet 1.9 lawn mowerleashlightninglionsealslidewheel |
|--|---|---|
| light bulb log | Worksheet 1.6 | Worksheet 1.10automobile |
| Worksheet 1.2flowerfour leaf cloverlampleopardlipsvalentine | bowldollnailpillsmilestooltablewhale | gorilla leprechaun life preserver light bulb log lollipop |
| Worksheet 1.3flamepoleplowroller coastersnowflakewheel | Worksheet 1.7alligatoralphabetbowlbulldogfloweroilpillowvolcano | |
| Worksheet 1.4blanketcloudsclown _club | Worksheet 1.8 ladder lantern | |
| glass milk plate sleep | lemon loaf lobster lock tail | |


| NAME: | DATE: | |
|-------|-------|--|
| | | |



WORKSHEET 1.1- RELAXING AT HOME SPEECH SOUND: L

|) raw a circle around words with the ${f L}$ sound. Say each word. Then make up a story bout the picture. Use 5 or more words with ${f L}$ in your story. | | | | | up a story | | |
|---|--|--------------|-------|--|--|--|---|
| | | | | | | | |
| | | | | | | | |
| | | | | | | | , |
| " <u></u> | Bearing and Control of the Control o | | | | | | · · · |
| | | | | | ······································ | | |
| , | | | | | | | |
| | | | | | | | |
| | | | | | | | |
| • | | , | ····· | | | | |

| NAME: | DATE: |
|-------|-------|
| | |
| | |



WORKSHEET 1.2- A QUIET AFTERNOON SPEECH SOUND: L

| bout the picture. Use 5 or more words with L in your story. | | | | | | |
|---|------|-------------|---|---------------------------------------|--|--|
| | | | | · · · · · · · · · · · · · · · · · · · | | |
| | | | | | | |
| | | | | | | |
| | | | | | | |
| | **** | | | - | | |
| | | | | | | |
| | | | | | | |
| | | | | | | |
| | | | | | | |
| | | | | | | |
| | | | | | | |
| | | | | | | |
| | | | · | · · · · · · · · · · · · · · · · · · · | | |
| | | | | | | |
| | | | | | | |
| | | | | | | |

SH and CH Adventures

Instructions: Today we are going to talk about the SH and CH sounds. Listen to these words. Raise your hand if you hear the SH sound.

shoe

chew

chair

share


ship

chip


Cut out the pictures below. Have your students color these pictures.

Listen to these words: chef - chimpanzee Which word starts with the SH sound? Which word starts with the CH sound?





Copyright © 1995 Academic Communication Associates, Inc. Web: www.acadcom.com



Scene 3.2

Desert Journey

Sound: S

Story Starter: Sammy built a small house in the desert. One day he discovered something surprising.

Key words:

cactus

mustache

skull

sleeve smoke

snail

snake sneaker

spade